

# ITA162-GC-20C | DATASHEET

# Area scan camera 16.2MP, Sony IMX542, CMOS Global shutter, 1.1", Color, 1 GigE, POE, C mount





## **KEY ADVANTAGES**

#### **MADE IN ITALY**

Cameras designed and manufactured in Italy by Opto Engineering.

#### **TOP QUALITY SERVICE**

5 years warranty.

#### **HIGH ROBUSTNESS**

Aluminum body & steel lens mount, shock & vibration certified, wide temperature range.

## **MAXIMUM CONNECTIVITY**

Isolated PoE supply, broad range of I/Os, serial communication.

#### **HIGH PROCESSING CAPABILITY**

Large on-board image buffer, large FPGA.

**EXCELLENT QUALITY/PRICE RATIO** 

















**The ITALA-G series** is a series of GigE Vision industrial cameras designed and manufactured in Italy by Opto Engineering®.

#### **KEY FEATURES**



















1 GIGE

12-24 VOLT POWER OVER 12-BIT DEPTH **ETHERNET** 

**BURST** 

**IMAGE COM-PRESSION** 

**FAST TRIGGER** MODE

**DUAL EXPOSURE** 

**SEQUENCER** 



















**PRECISION** TIME



**REGION OF** 

**INTEREST** 

**BINNING AND DECIMATION** 

**CHUNK DATA AUTO WHITE** 

**BALANCE** 

**COLOR OPTO CORRECTION ISOLATED I/O MATRIX** 

**ENCODER** 

**PROTOCOL** 



**COMMAND** 













**DUAL SERIAL INTERFACE** 

**MODBUS** 

API C

API C++

API C#

**API Python** 

**WINDOWS** 

LINUX



## **SPECIFICATIONS**

| C   |      | C         | _::::-: | ation |
|-----|------|-----------|---------|-------|
| \or | ISNE | <b>ND</b> |         | ation |
|     |      |           |         |       |

| · ·             |      |             |  |
|-----------------|------|-------------|--|
| Megapixel       |      | 16.2        |  |
| Resolution      |      | 5328 x 3040 |  |
| Sensor format   |      | 1.1"        |  |
| Sensor diagonal | (mm) | 16.8        |  |
| Pixel size      | (µm) | 2.74        |  |
| Sensor model    |      | IMX542      |  |
| Sensor type     |      | CMOS        |  |
| Shutter         |      | Global      |  |
| Chroma          |      | Color       |  |
|                 |      |             |  |

## Connectivity

| Connectivity                       |     |   |
|------------------------------------|-----|---|
| Data connector                     |     | RJ45  |
| Data interface                     |     | 1 GigE  |
| I/O connector                      |     | 12-pin Hirose                                     |
| I/O interface                      |     | 2x opto-isolated input<br>4x opto-isolated output |
| Serial interface                   |     | RS232, RS485                                      |
| Liquid lens controller             |     | no  |
| Enconder interface                 |     | yes, incremental                                  |
| Power supply                       | (V) | 12-24, PoE (IEEE 802.3af class 2)                 |
| Max power consumption <sup>2</sup> | (W) | 4   |

## **Camera Specification**

| Filter                  |       | IR cut  |  |  |  |
|-------------------------|-------|---|--|--|--|
| Frame rate <sup>1</sup> | (fps) | 7.3   |  |  |  |
| Frame rate burst        | (fps) | 13.6  |  |  |  |
| Exposure time           |       | 1.01 µs - 10 s  |  |  |  |
| ADC resolution          | (bit) | 10/12   |  |  |  |
| Dynamic range           | (dB)  | 70.4  |  |  |  |
| Gain range              | (dB)  | 0-48  |  |  |  |
| SNR                     | (dB)  | 39.7  |  |  |  |
| Image buffer            | (MB)  | 384   |  |  |  |
| Image processing        |       | Binning, decimation, ROI,<br>gamma, black level, LUT,<br>defective pixel correction, white<br>balance, color corection matrix |  |  |  |
| Pixel formats           |       | Mono 8, RGB8, Bayer GR<br>8/10p/10Packed/12p/12Packed,<br>YUV 422_8, YUV411_8_UYYVYY  |  |  |  |
| Chunk data              |       | yes   |  |  |  |
| User sets               |       | 3   |  |  |  |
| Timers/Counters         |       | 2/4   |  |  |  |
| Synchronization         |       | Free run, software trigger,<br>hardware trigger, PTP (IEEE<br>1588)   |  |  |  |

## Compliance

| Standards           |         | GigE Vision 2.2, GenlCam, GenTL              |  |  |
|---------------------|---------|--|--|--|
| Client software     |         | ITALA View or other GigE Vision 2.x software |  |  |
| Operating systems   |         | 64-bit Windows 10/11                         |  |  |
| Operating systems   |         | Ubuntu 18.04/20.04/22.04                     |  |  |
|                     |         | EN 60068-2-27                                |  |  |
| Shock and vibration |         | EN 60068-2-6                                 |  |  |
|                     |         | EN 60068-2-64                                |  |  |
| Warranty            | (years) | 5  |  |  |

## **Mechanical Specifications**

| Mount           |      | C                                    |
|-----------------|------|--------------------------------------|
| Dimensions      | (mm) | 40.5 x 40.5 x 51.2                   |
| Clamping system |      | 16x M3 threaded holes (on all sides) |
| Mass            | (g)  | 142                                  |

# **Environment**

| Operating temperature <sup>3</sup> | (°C) | -25 - +65             |
|------------------------------------|------|-----------------------|
| Storage temperature <sup>4</sup>   | (°C) | -10 - +60             |
| Operating relative humidity        | (%)  | 20-80, non condensing |
| IP rating                          |      | IP30                  |

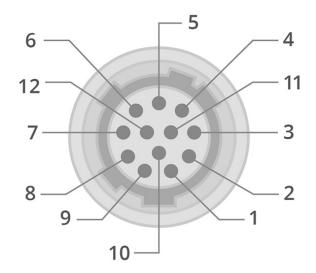
- <sup>1</sup> Color-model's fps are calculated using BayerRG8 pixel format
- <sup>2</sup> Measured with 24V power supply
- <sup>3</sup> Case temperature, measured on the front part of the camera body

<sup>&</sup>lt;sup>4</sup> Ambient temperature

All product specifications and data are subject to change without notice to improve reliability, functionality, design or other. Photos and pictures are for illustration purposes only. Data are reported by design, actual lens performance may vary due to manufacturing tolerances.

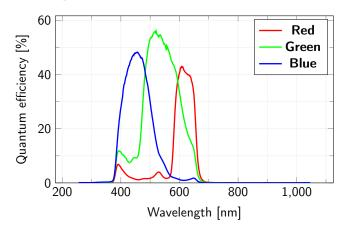


## **HIROSE PINOUT**

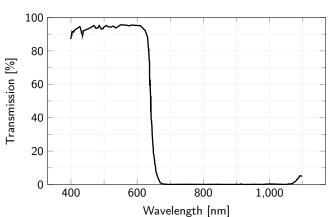


| Pin | Signal       |
|-----|--------------|
| 1   | GND          |
| 2   | +VIN         |
| 3   | Opto OUT 3   |
| 4   | Opto IN 0    |
| 5   | Opto OUT 2   |
| 6   | Opto OUT 0   |
| 7   | Opto REF GND |
| 8   | RS232 RX     |
| 9   | RS232 TX     |
| 10  | Opto REF V+  |
| 11  | Opto IN 1    |
| 12  | Opto OUT 1   |

## **SENSOR QUANTUM EFFICIENCY**



## **FILTERS TRANSMISSION**



# **RECOMMENDED ACCESSORIES**

Opto-Engineering  ${\bf @}$  suggests the following accessories to power the camera:

- **RT-A72-0418-05**, Ethernet cable, CAT6A, industrial level, high flexible cable with screw, 5 m
- RT-A65-7105-05, I/O cable, side 1 HIROSE 12 pin, side 2 cable end, 5 m
- **RT-POE15M-1AFE-R**, 15.4W Single Port Power-over-Ethernet IEEE802.3af Power Injector

# **COMPATIBLE PRODUCTS**

Full list of compatible products available here.



A wide selection of innovative machine vision components.